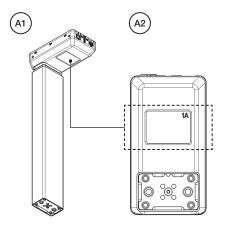
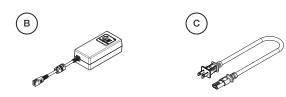
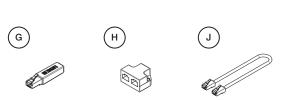
## Migration Intro (HA1)









# Migration Intro Components List

(shown at left)

A1: Lifting Column

A2: Lifting Column Label Identification Intro (HA1) Primary Leg: 1A Intro (HA1) Secondary Leg: 1B

#### Notes:

- Intro desk uses columns labeled 1A and 1B
- This kit is not compatible with Migration SE (MG) product
- B: Power Supply: North America
- C: Power Cord: North America
- D: 2-pin DC Power Cable
- E: 6-pin Low-Voltage Cable
- F: Active Touch Controller
- G: Obstruction Detection Sensor\*
- H: T-Splitter\*
- J: Splitter Cable\*

\*Application specific; standard on widths greater than 72" wide and when the Active Touch controller is specified.

#### Scan to Visit

## Service Parts | Troubleshooting:

### Intro (HA1)

steelcase.com/ migrationcollection/ troubleshoot/intro



# Steelcase<sup>®</sup>

05/15 ©2024 Steelcase Inc. All rights reserved. All specifications subject to change without notice. Trademarks used herein are the property of Steelcase Inc. or of their respective owners.

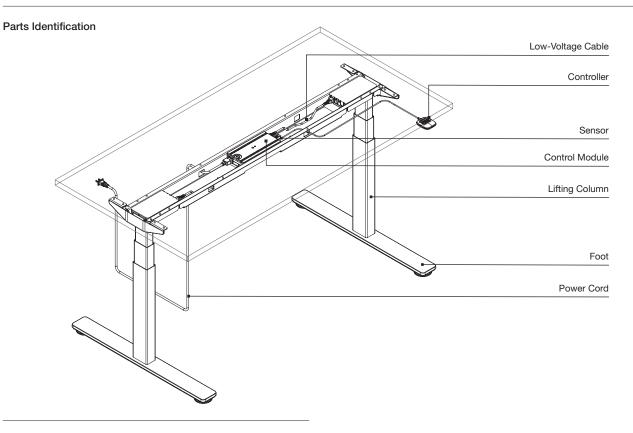
Part No. 1561112001

# **Steelcase**



Troubleshooting Support
Maintenance Kit Parts Identification
Compatible with Migration Intro, Migration Pro, Ology,

Flex and Slim Leg Height-Adjustable Desks



## Scan to Visit

# Error Codes: steelcase.com/errorcodes



### Service Parts | Troubleshooting:

#### Pro (HA2)

steelcase.com/ migrationcollection/ troubleshoot/pro



#### Pro High-Speed (HA3) steelcase.com/ migrationcollection/

troubleshoot/prohs



Online troubleshooting support for Ology (OL), Flex (FLX), Slim Leg (SLHAD), SE (MG) at steelcase.com/hadsupport

# Migration Pro Components List (shown at right)

A1: Lifting Column

A2: Lifting Column Label Identification Pro (HA2): 21 or 22 Pro High-Speed (HA3): 31

#### Notes:

- Label numbers must match for Migration Pro
- Ology, Flex and Slim Leg do not show identification labels
- This kit is not compatible with Migration SE (MG) product
- B: Control Module: 3-leg

**Note:** To test individual components for 2- and 3-leg desks, the cable (D) must be plugged into port 1.

- C: Power Cord: North America
- D: 6-pin Low-Voltage Cable
- E: Active Touch Controller
- F: Obstruction Detection Sensor Note: Used with HA2, HA3, OL (manufactured after 10/23/23), SLHAD
- G: T-Splitter\*
- H: Splitter Cable\*

\*Application specific; standard on widths greater than 78" wide and corner desks when a second sensor (F) is used.

Migration Pro (HA2) Migration Pro High-Speed (HA3) Others: OL, FLX, SLHAD

